OUTDOOR ENTRY LIGHT

WALL LIGHT MODEL: E1050

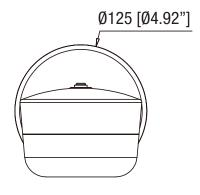


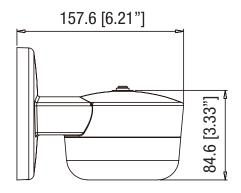


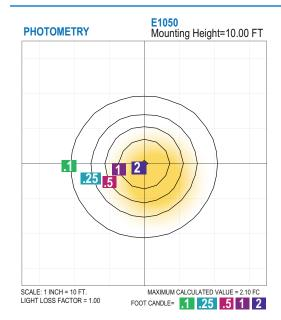
- Impact and weather resistant fixture with full polycarbonate housings and lenses.
- Glare free and frosted lens for an inviting and even light distribution.
- Universal mounting plate with integral wire hooks for easy hands free installation.
- Bronze housing finish as stock, special order colors available (white, silver, gray, and black). Call for more information.
- Photocell included with optional photocell cap.
- Name brand chip and DOB technology with a five (5) year warranty.
- Order: E1050-12W-3K-V1-N-PC-BZ



Dimensions







Specifications

Lumens (LM): 945LM Efficacy (LPW): Up to 80LPW

Input Voltage: 120V

CRI: >80

Equivalency (W): 35W MH Operating Temp: -30-40°C Warranty: 5 Years

Harris Lighting, Inc. Innovative Lighting Designs Since 1970

4015 Airport Ext. Road • Monroe, NC 28110 USA 704.283.7477 (Headquarters) • 800.842.9345 (Toll Free) E-Mail: customerservice@wfharris.com www.wfharrislighting.com