OUTDOOR ENTRY LIGHT

WALL LIGHT MODEL: E4070S

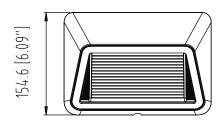


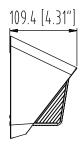


- Traditional Impact & weather resistant fixture with die cast aluminum housings and PC lens.
- Universal mounting plate with integral wire hooks for easy hands free installation.
- Bronze housing finish as stock, special order colors available(white, silver, gray and black). Call for more information.
- Lumileds chip and name brand driver @ 5 year warranty.

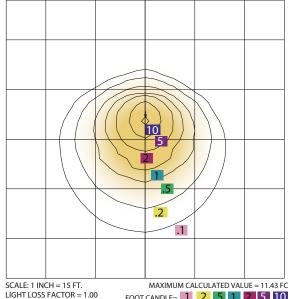


Dimensions





E4070S **PHOTOMETRY** MOUNTING HEIGHT=10.00 FT



FOOT CANDLE= .1 .2 .5 1 2 5 10

Specifications

Lumens (LM): 3500LM Efficacy (LPW): UP TO 125LPW

Input Voltage: 120-277V

CRI: > 70

Equivalency (W): 125W MH Operating Temp: -30 - 40°C

Warranty: 5 Years

Harris Lighting, Inc. Innovative Lighting Designs Since 1970

4015 Airport Ext. Road • Monroe, NC 28110 USA 704.283.7477 (Headquarters) • 800.842.9345 (Toll Free) E-Mail: customerservice@wfharris.com www.wfharrislighting.com