OUTDOOR ENTRY LIGHT

CANOPY MODEL: E5020

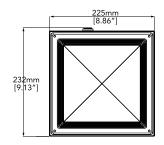


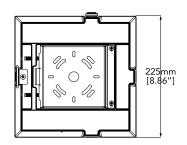


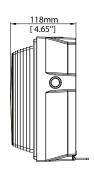
- Impact and weather resistant fixture with die cast back housing and polycarbonate Prismatic lenses.
- Universal mounting plate with easy hook mechanism for hands free installation.
- Bronze housing finish as stock, special order colors available(white, silver, gray and black). Call for more information.
- Capable for conduit wiring application.
- Name brand chip and driver @ 5 year warranty



Dimensions







E5020 **PHOTOMETRY** Mounting Height=10.00 FT

1 2 5 MAXIMUM CALCULATED VALUE = 8.17 FC SCALE: 1 INCH = 12 FT. LIGHT LOSS FACTOR = 1.00 FOOT CANDLE= .1 .2 .5 1 2 5

Specifications

Lumens (LM): 2200LM

Efficacy (LPW): UP TO 110LPW Input Voltage: 120-277V

CRI: > 70

Equivalency (W): 50W MH Operating Temp: -30 - 40°C

Warranty: 5 Years

Harris Lighting, Inc. Innovative Lighting Designs Since 1970

4015 Airport Ext. Road • Monroe, NC 28110 USA 704.283.7477 (Headquarters) • 800.842.9345 (Toll Free) E-Mail: customerservice@wfharris.com www.wfharrislighting.com